

**Machines:**

Squaring saws and vertical panel sizing machines, hand-held circular saws.

**Materials:**

Laminated chipboard, laminated MDF and plywood.

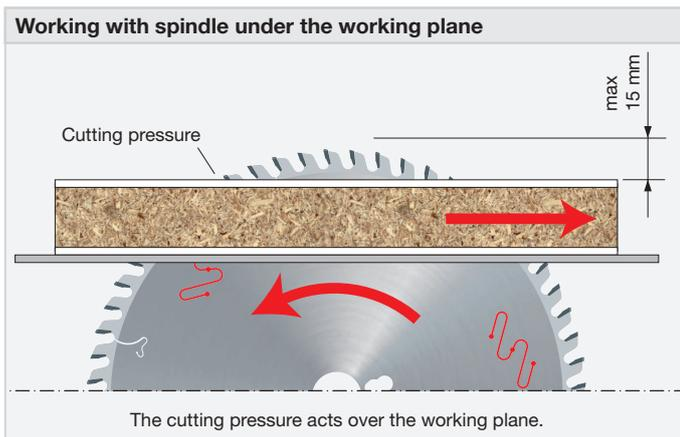
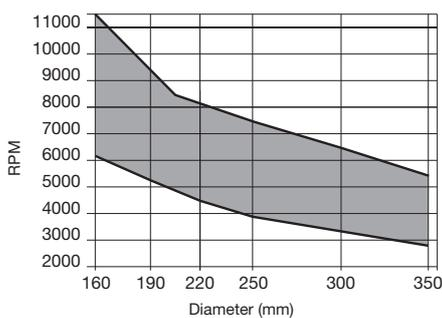
**Applications:**

Panel sizing.

**Technical information:**


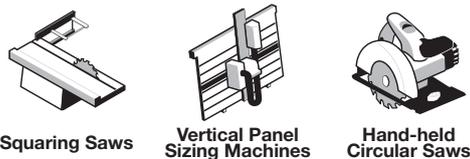
To size chipboard and MDF bilaminated panels. The ATB 38° tooth geometry grants perfect finishing on both sides.

No scoring saw blades needed.



**LU3A**

**Saw blades to cut bilaminated panels**



●●● Ultimate ●● High ● Good

D	B	b	d	Z	$\alpha$	NL	Freud Code	Art. No.
mm	mm	mm	mm					
160	2,2	1,6	20	48	-2°	-	LU3A 0001	F03FS07411
190	2,5	1,8	30	48	-2°	-	LU3A 0002	F03FS07412
210	2,5	1,8	30	54	-2°	-	LU3A 0003	F03FS07413

D	B	b	d	Z	$\alpha$	NL	Freud Code	Art. No.
mm	mm	mm	mm					
220	3,2	2,2	30	64	-5°	2/7/42	LU3A 0100	F03FS05059
250	3,2	2,2	30	80	-2°	FT01	LU3A 0200	F03FS05061
300	3,2	2,2	25,4	96	2°	-	LU3A 0600	F03FS05807
300	3,2	2,2	30	96	2°	FT01	LU3A 0300	F03FS05064
350	3,5	2,5	30	108	5°	FT02	LU3A 0400	F03FS05066

FT01: 2/7/42 + 2/9/46,4 + 2/10/60 - FT02: 2/9/46,4 + 2/10/60

